
## Catalog | May 2021





# Modicon M262

# IIoT-ready logic/motion controller for performance machines



Life Is On



# Modicon

## Discover Modicon

Industrial Edge control for IIoT

Modicon IIoT-native edge controllers manage complex interfaces across assets and devices or directly into the cloud, with embedded safety and cybersecurity. Modicon provides performance and scalability for a wide range of industrial applications up to highperformance multi-axis machines and high-available redundant processes.

## Explore our offer

- Modicon HVAC Controllers
- Modicon PLC
- Modicon Motion Controllers
- Modicon PAC
- Modicon I/O
- Modicon Networking
- Modicon Power Supply
- Modicon Wiring


Life Is On





## Quick access to product information

## Get technical information about your product



Each commercial reference presented in a catalog contains a hyperlink. Click on it to obtain the technical information of the product:

- Characteristics, Dimensions and drawings, Mounting and clearance, Connections and schemas, Performance curves
- Product image, Instruction sheet, User guide, Product certifications, End of life manual

## Find your catalog

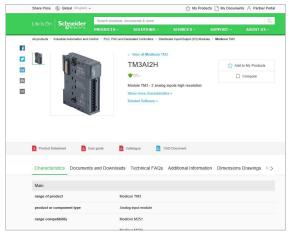


- > With just 3 clicks, you can access the Industrial Automation and Control catalogs, in both English and French
- Consult digital automation catalogs at <u>Digi-Cat Online</u>

## Select your training



Find the right <u>Training</u> for your needs on our Global website
 Locate the training center with the selector tool, using this <u>link</u>





- Up-to-date catalogs
- Embeded product selectors,360° pictures

Life Is On

Optimized search by commercial references



Schn

## Content

#### Modicon® M262

IIoT-ready logic/motion controller for performance machines

Int	roduction to EcoStruxure Machinepage 2
Se	election guide: controllers for industrial machines
Ma	achine automation
	Presentation
	Digitization, Flexibility and scalabilitypage 8
	Efficiency, Motion, Protectionpage 9
	Targeted applicationspage 10
	Embedded I/O page 10
	Extended I/O with modular I/O systems page 10
	Equipment page 10
	Performancepage 11
	Certifications and Standardspage 11
	Environmental characteristicspage 11
	Supply characteristicspage 11
	Programmingpage 11
	Housing
	Connecting a Modicon M262 controller
	- to devices
	<ul> <li>to Modicon TM3 optimized I/O system</li></ul>
	- to Modicon TMS and Modicon TM7 High-performance
	<ul> <li>to Modicon TM5 and Modicon TM7 safety I/O systems</li></ul>
	Embedded communication
	Additional communication
	Certifications and Standardspage 15
	Motion centric machine application developmentpage 16
	Scalable Safetypage 17
	Selection guide for Modicon M262 controllers page 18
	Description
	Modicon M262 logic/motion controllers
	Modicon TMS Smart communication modules
	References
-	Modicon M262 logic/motion controllers
	Modicon TMS smart communication modules
	Accessories
	Related product offers
	Architectures
	with Modicon M262 logic controller
	with Modicon M262 motion controller page 22
	Regulated power supply for industrial use, rail mounting page 23
	Product reference indexpage 24

To be competitive in today's digital era, machine builders must be innovative. Smart machines, those that are better connected, more flexible, more efficient, and safe, are enabling machine builders to innovate in ways never before possible.

EcoStruxure, Schneider Electric's open, IoT-enabled architecture and platform, offers powerful solutions for the digital era. As part of this, EcoStruxure Machine brings powerful opportunities for machine builders and OEMs, empowering them to offer smart machines and compete in the new, digital era.

EcoStruxure Machine brings together key technologies for product connectivity and edge control on premises, and cloud technologies to provide analytics and digital services. EcoStruxure Machine helps you bring more innovation and added value to your customers throughout the entire machine life cycle.

## Innovation at Every Level for Machines is full systems across three layers:

#### - Connected products

Our connected products for measuring, actuating, device level monitoring, and control adhere to open standards to provide unmatched integration opportunities and flexibility

#### Edge Control

We are IIoT-ready with a proven set of tested and validated reference architectures that enable the design of end-to-end open, connected, and interoperable systems based on industry standards. Ethernet and OPC UA facilitates IT/OT convergence meaning machine builders reap benefits from web interfaces and cloud.

#### Apps, Analytics & Services

Seamless integration of machines to the IT layer allows the collection and aggregation of data ready for analysis – for machine builders and end users alike this means increased uptime and the ability to find information faster for more efficient operations and maintenance.

#### These levels are completely integrated from shop floor to top floor. And we have cloud offer and end-to-end cybersecurity wrapped around.

EcoStruxure Machine makes it easier for OEMs/ machine builders to offer their customers smarter machines. The advent of smart machines is driven by the changing needs of end users:

- Evolving workforce
- Reducing costs
- Dynamic markets
- Shorter life cycles
- Prioritizing safety and cybersecurity

## Eco Struxure Machine



\* The Schneider Electric industrial software business and AVEVA have merged to trade as AVEVA Group plc, a UK listed company. The Schneider Electric and Life is On trademarks are owned by Schneider Electric and are being licensed to AVEVA by Schneider Electric.

ers	EcoStruxure Machine provides one solution for the whole machine life cycle:
	<ul> <li>With Smart Design &amp; Engineering the time to market is reduced by up to 30% using our automated engineering and the simulation capabilities</li> </ul>
r :N	- During Commissioning & Operation of the machine, resources such as energy, material and loss can be improved, and with seamless integration to the IT world efficiency can be improved by up to 40%
	Smort Maintonanaa & Sarviaaa raduaaa tha tima

- Smart Maintenance & Services reduces the time for corrective actions up to 50%

Selection guide

**Modicon** M262 IIoT-ready logic/motion controller for performance machines Controllers for industrial machines

Applications	Type Specification	Logic controller For hardwired architectures	For performance-demanding applications	For modular and distributed architectures	Logic/motion controller IIoT ready for performance machines	Motion controller For automating machines/lines with 0 - 130 servo or	
	openiouion	Tor hardwired architectures	To performance-demanding applications	To modular and distributed architectures	no rieady for performance machines	robot axes	
Performance		0.2 µs/inst	22 ns/inst	22 ns/inst	35 ns/inst	0.52 ns/inst	
Memory		640 KB RAM, 2 MB Flash	64 MB RAM, 128 MB Flash	64 MB RAM, 128 MB Flash	192 MB RAM, 256 MB Flash	128 KB to 256 KB NV RAM, 512 MB DDR2 to 1 GB DDR3L	
Supply voltage		24 V $=$ or 100240 V $\sim$	24 V or 100240 V $\sim$	24 V	24 V	24 V	
Communication fieldbus and networks	Embedded	<ul> <li>EtherNet/IP Adapter</li> <li>Modbus TCP</li> <li>RS 232/RS 485 Serial Line</li> <li>USB mini-B programming port</li> </ul>	<ul> <li>EtherNet/IP</li> <li>Modbus TCP</li> <li>CANopen (master) and SAE J1939</li> <li>Serial Line</li> <li>USB mini-B programming port</li> </ul>	<ul> <li>EtherNet/IP</li> <li>Modbus TCP</li> <li>CANopen (master) and SAE J1939</li> <li>Serial Line</li> <li>USB mini-B programming port</li> </ul>	<ul> <li>EtherNet/IP</li> <li>Modbus TCP</li> <li>Sercos III</li> <li>Serial Line</li> <li>USB mini-B programming port</li> </ul>	<ul> <li>EtherNet/IP</li> <li>Sercos III</li> <li>CANopen</li> <li>Profibus</li> <li>Profinet</li> <li>EtherCAT</li> </ul>	
	OPC Unified Architecture (OPC UA)	-	Server	Server	<ul><li>Server (encrypted)</li><li>Client (encrypted) (depending on reference)</li></ul>	<ul><li>Server (encrypted)</li><li>Client (encrypted)</li></ul>	
	Optional	1 Serial Line	<ul><li>Ethernet</li><li>Profibus DP</li></ul>	<ul><li>Ethernet</li><li>Profibus DP</li></ul>	<ul><li>Ethernet, EtherNet/IP Adapter</li><li>CANopen Master</li></ul>	<ul><li>CANopen</li><li>Profibus DP</li><li>RT-Ethernet</li></ul>	
Embedded I/O	Input types	Up to 40 logic inputs 2 analog inputs	Up to 24 logic inputs	-	4 fast digital inputs	Up to 20 digital inputs Up to 16 touch probe inputs Up to 4 interrupt inputs Up to 2 analog inputs	
	Output types	Up to 16 relay outputs Up to 16 tansistor outputs	Up to 16 tansistor outputs	-	4 fast digital outputs	Up to 16 digital outputs Up to 2 analog outputs	
Synchronized ax	es	-	-	-	Up to 24 synchronized axes	Up to 130 synchronized axes	
Configuration so	oftware	EcoStruxure Machine Expert-Basic EcoStruxure Machine Expert					
Compatible expa (Consult the catalo	a <b>nsion I/O module ranges</b> og)						
	• Local I/O	Modicon TM3 (DIA3ED2140109EN)	Modicon TM3 (DIA3ED2140109EN)	Modicon TM3 ( <u>DIA3ED2140109EN)</u>	Modicon TM3 (DIA3ED2140109EN)	-	
	Remote I/O	Modicon TM3 ( <u>DIA3ED2140109EN)</u>	Modicon TM3 ( <u>DIA3ED2140109EN)</u>	Modicon TM3 ( <u>DIA3ED2140109EN)</u>	Modicon TM3 ( <u>DIA3ED2140109EN)</u>	-	
	Distributed I/O on Ethernet	Modicon TM3 ( <u>DIA3ED2140109EN</u> )	<ul> <li>Modicon TM3 (<u>DIA3ED2140109EN</u>)</li> <li>Modicon TM5 (<u>DIA3ED2131204EN</u>)</li> </ul>	<ul> <li>Modicon TM3 (<u>DIA3ED2140109EN</u>)</li> <li>Modicon TM5 (<u>DIA3ED2131204EN</u>)</li> </ul>	<ul> <li>Modicon TM3 (<u>DIA3ED2140109EN</u>)</li> <li>Modicon TM5 (<u>DIA3ED2131204EN</u>)</li> </ul>	Modicon TM5 ( <u>DIA3ED2131204EN</u> )	
	Distributed I/O on CANopen	-	Modicon TM3 ( <u>DIA3ED2140109EN)</u>	Modicon TM3 ( <u>DIA3ED2140109EN)</u>	<ul> <li>Modicon TM3 (<u>DIA3ED2140109EN</u>)</li> <li>Modicon TM5 (<u>DIA3ED2131204EN</u>)</li> <li>Modicon TM7 (<u>DIA3ED2140405EN</u>)</li> </ul>	<ul> <li>Modicon TM3 (<u>DIA3ED2140109EN</u>)</li> <li>Modicon TM5 (<u>DIA3ED2131204EN</u>)</li> <li>Modicon TM7 (<u>DIA3ED2140405EN</u>)</li> </ul>	
	Distributed I/O on Sercos	-	-	-	Modicon TM5 ( <u>DIA3ED2131204EN</u> )	Modicon TM5 ( <u>DIA3ED2131204EN</u> )	
	Distributed I/O on Modbus Serial Line	Modicon TM3 ( <u>DIA3ED2140109EN</u> )	Modicon TM3 (DIA3ED2140109EN)	Modicon TM3 ( <u>DIA3ED2140109EN</u> )	Modicon TM3 ( <u>DIA3ED2140109EN)</u>	-	
	Safety I/O	Modicon TM3 ( <u>DIA3ED2140109EN)</u>	Modicon TM3 ( <u>DIA3ED2140109EN</u> )	Modicon TM3 ( <u>DIA3ED2140109EN)</u>	<ul> <li>Modicon TM3 (<u>DIA3ED2140109EN</u>)</li> <li>Modicon TM5 (<u>DIA3ED2131204EN</u>)</li> <li>Modicon TM7 (<u>DIA3ED2140405EN</u>)</li> </ul>	<ul> <li>Modicon TM5 (<u>DIA3ED2131204EN</u>)</li> <li>Modicon TM7 (<u>DIA3ED2140405EN</u>)</li> </ul>	
Controller range		Modicon M221/M221 Book	Modicon M241	Modicon M251	Modicon M262	PacDrive LMC Eco, LMC Pro2	
More details in ca	atalog	DIA3ED2140106EN	DIA3ED2140107EN	DIA3ED2140108EN	DIA3ED2180503EN	DIA7ED2160303EN	
		Modicon M221/M221 Book	Modicon M241 DIA3ED2140107EN	Modicon M251 DIA3ED2140108EN	Modicon M262 DIA3ED2180503EN	PacDrive LMC Eco, LMC Pro2 DIA7ED2160303EN	

## Presentation

## Modicon M262

IIoT-ready logic/motion controller for performance machines Machine Automation

Mach	nine Automation			
Software	EcoStruxure Machi Advisor		or Code Analysis	
	EcoStruxure Machine Expert - Basic	EcoStruxure Machine Expert	For Logic and Motion IIoT-ready	For Motion-centric machines, robots
Controllers	For basic and compact machines	For modular and distributed machines	Modicon M262	edded and lines
0/1	Modicon M221	Modicon M241 Modicon M2	251 Logic Motion	PacDrive LMC Eco/Pro
Safety	Modicon TM3 Optimize Modicon TM3 Optimize Harmony XPS Universa safety module	ed I/O system		Aodicon TM5 and Modicon TM7 Performance I/O systems
Mach	nine control			entric machines with the PacDrive 3 offer, Modicon onsistent and scalable response to achieving y and digitization.
allow	scalability and consister you to select the right c needs		Modicon TM5 for more performant harsh environments: Both Perform	em for more compact and modular machines ace-demanding machines, with Modicon TM7 for nance I/O ranges (Modicon TM5 and Modicon implemented using Modicon TM5CSLC safety
Modi incre	edded Safety provides I con M262 and PacDrive asing overall safety der mation	e 3 LMC controllers,	<ul> <li>suitable for small applications with provided to controllers via a single</li> <li>Modicon TM3 safety functional mo covering E-Stop functions and diag</li> <li>Modicon MCM modular safety con</li> </ul>	odules are suitable for small applications ignostics via TM3 I/O bus ntrollers are suitable for medium size applications functions and diagnostics via Modbus TCP,
softw powe	those devices are mana /are, <b>EcoStruxure Mac</b> erful and collaborative er onment	hine Expert, a	<ul> <li>logic controllers</li> <li>EcoStruxure Machine Expert – Bas logic controllers, an intuitive standa technicians</li> <li>EcoStruxure Machine Advisor: a clo</li> </ul>	iety: an optional addon for programming safety sic: a software for programming Modicon M221 alone environment accessible to basic skilled oud-based services platform designed for machine tion worldwide, monitor performance data and educing support costs by up to 50%

## Modicon M262

IIoT-ready logic/motion controller for performance machines

Machine Automation

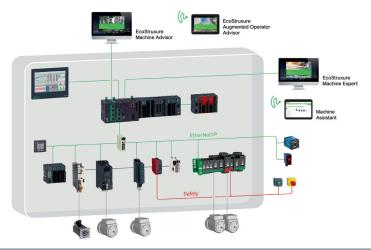
#### **Machine Automation**

#### Comprehensive Schneider offers for machine builders

Lexium servo drives, motors and robotics are designed to control applications ranging from a single independent axis up to high-performance synchronized multi-axis machines requiring high-speed and precise positioning and movements



- The Lexium offer is designed for a broad range of motion-centric machines in applications such as <u>Packaging</u>, <u>Material Handling</u>, <u>Material Working</u>, <u>Food and</u> <u>Beverage</u> and Electronics
- Schneider Electric has developed Tested Validated & Documented Architectures (TVDA) applicable for generic machine control applications as well as for dedicated segment applications such as Packaging, Material Working, Material Handling, Hoisting, Pumping, or generic <u>Machine Control applications</u>



Choose Schneider Electric to help secure your investment and benefit from worldwide services at every step of your project



- > From planning and inception to modernization, we help ensure optimal technical and business performance. Our field service engineers combine 30+ years of manufacturer-level experience with the latest technology to bring innovation to every level of our offer and every step of your project.
- > Our machine control dedicated services empower you to maximize your business infrastructure and face increasingly stringent demands on productivity, safety, equipment availability and performance optimization.

Schneider



## Modicon M262

IIoT-ready logic/motion controller for performance machines

#### Modicon M262, the IIoT-ready logic/motion controller for performance machines

As a Machine Builder, manufacturing machines with logic or motion control and moving into the Industry 4.0 era, you are looking for a controller with embedded cloud connectivity that offers cybersecurity capabilities and supports monitoring, analytics and predictive maintenance.

- > As the latest polyvalent controller for logic and motion with cloud protocols (MQTT(s), HTTP(s), JSON, OPC UA (Client/Server) and encryption (TLS), Modicon M262 is ready for you
- Modicon controllers are a key part of our EcoStruxure Machine that provides complete architectures from Connected Products, Edge Control to Apps, Analytics and services
- > Modicon M262 controllers embed Industrial Internet of Things (IIoT) protocols and encryption to provide direct cloud connectivity and digital services

#### Digitization

#### Integrate your machine in any cloud and on-premise environment



Machine to Plant

- Easily integrate machines into the production line and plant, thanks to open protocols
- Allow direct communication with the IT system: Connect to SCADA, MES, ERP, CMMS, Web browser, etc.

Via OPC UA, SQL, FTPs, HTTPs, SNMP, SNTP and PackML

0



#### Direct Machine to Cloud o

- Without additional gateway, benefit from cloud apps, analytics and services with EcoStruxure Machine Advisor
- MQTT and HTTP protocols, JSON and TLS encryption allow connection to other Schneider platforms or third-party cloud platforms
   Use HTTPs Methods (API) to exchange with cloud apps and take

advantage of IT capabilities such as email exchange, event management in calendar, interaction with social networks, weather information and much more Machine to Machine

 Improve machine interaction with bi-directional exchange between machines
 OPC UA Client/Server, NVL with Machine Expert protocol

> Machine to Human > Improve and reduce commissioning and maintenance times Web visu and Machine Assistant running on the Web server

 Machine to Device
 Connect to large number of devices thanks to open protocols
 EtherNet/IP, Modbus TCP, Sercos, Modbus SL and CANopen

Structured networking with up to 5 separate Ethernet ports (2 embedded in Modicon M262 and up to 3 additional ports with TMSES4) to allow easy integration into your plant, production line or cloud based solution, keeping networks separated and safe.

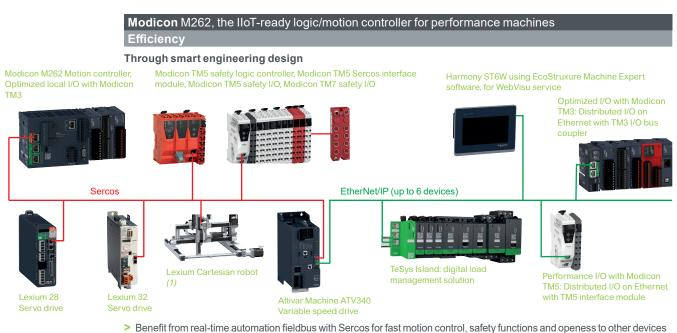


Performance I/O with Modicon TM5 I/O bus couplers (distributed I/O on Sercos, Ethernet, or CANopen)

- Scalable performance Manage logic applications, synchronized motion, embedded safety and cloud connectivity in one controller
- I/O system adjusted to your needs, Optimized (Modicon TM3) for just enough architecture, or Performance (Modicon TM5) with high resolution, hot swap capability, etc.

## Modicon M262

IIoT-ready logic/motion controller for performance machines



One cable simplifies the architecture and fieldbus wiring. Manage EtherNet/IP and Sercos devices on the same cable



Machine Assistant: Web server



> Simplified commissioning and diagnostics without software installation – "Machine Assistant"

#### Motion

Overview of Modicon M262 motion controllers for CNC applications

> 3D / G-code editor according to DIN 66025 for motion design with parallel textual and graphical display and DXF import

- > CNC library with all function blocks for CNC editing
- > Interpolation functions from linear to spline
- > Path processing, including tool radius compensation, loop suppression, and angle rounding
- > Different speed profiles: Trapezoidal, Sigmoidal, Quadratic (Jerk-limited, S profile)
- > Definition of necessary path velocity (feed) and limits for acceleration, deceleration, and jerk
- > Online visualization for operating CNC machine tools
- Solution available on Modicon M262 motion controllers: TM262M05MESS8T, TM262M15MESS8T, TM262M25MESS8T and TM262M35MESS8T

#### Protection

Embedded safety and security functions: Help to protect people, machines, data and the environment





- Meet safety regulations with embedded safety: Motion controller and safety logic controller
  - Cybersecurity, including encrypted communications, network separation, Achilles certification, user access/ rights management, etc.



 Green Premium certified, our ecolabel compliant with environmental regulations.
 Find more information on our <u>website</u>


(1) Only 1 robot is allowed on M262



## Modicon M262

IIoT-ready logic/motion controller for performance machines

Modicon M262 logic/motion controllers



Food & Beverage applications



Packaging applications



Material handling applications




Textile applications



Semiconductor applications



Hoisting applications



ref. DIA3ED2140109EN

ref DIA3ED2131204EN DIA3ED2140405EN

Modicon M262 logic/motion controller offer is designed for performance-demanding machines; M262 controllers are IIoT-ready (MQTT, HTTP, OPC UA, TLS, etc.) and combine logic, motion and safety control applications.

- > TM262Leee for the logic control of multiple input and output arrangements
- > TM262M ... for the motion control of up to 24 synchronized axes, embedding a safety control application according to SIL3

#### **Targeted applications**

Modicon M262 logic/motion controllers are the ideal solution for industrial control processes in many fields of application, including the following:

- Food & Beverage: From compact to modular complete automation solutions for food and beverage machinery including robotics
- Packaging: Schneider Electric has automated more than 100,000 machines worldwide with benchmark Modicon controllers and PacDrive platforms
- > Material handling: Complete solutions far beyond basic technologies from logic, motion and drive controllers to Cartesian solutions
- > Textile: Proven technology for automating high-speed processes in textile production
- > Hoisting: Proven architectures according to EN ISO 13849-1 and technology-specific function blocks enhance productivity in industrial and construction cranes
- > Semiconductor: A wide range of automation and digitization solutions enables machine builders to develop new machines and lines faster and with more flexibility
- > General purpose: For machines requiring IIoT embedded connectivity or encrypted communication

#### Embedded I/O

- > Modicon M262 logic/motion controllers embed 4 fast digital inputs and 4 fast digital outputs, connected to the controller via removable spring terminal blocks on the controller front face (1):
  - Input types
  - Sink/Source, 24 VDC, 8.1 mA, filtered
  - Digital: Raise an event task in 20 µs on rising or falling edge or both, latch, capture position on encoder
  - Output types:
  - Source, 24 VDC, 50 to 200 mA, 3 μs
  - Fallback
  - All inputs and outputs have status LEDs.
- Modicon M262 motion controllers (TM262M •••) embed an encoder input (SSI or incremental)
  - 5 VDC or 24 VDC configurable power supply, 150 mA
  - SSI 100 or 200 kHz, 5 VDC

#### Extended I/O with modular I/O systems

Modicon M262 logic/motion controllers can be combined with Modicon TM3, Modicon TM5 and Modicon TM7 offers, allowing:

- An increased number of I/O: with Modicon TM3 expansion module offer, in local and remote I/O configurations
- Distributed I/O on communication networks:
- Optimized distributed I/O islands on Ethernet, CANopen, Modbus Serial Line with Modicon TM3
- Performance distributed I/O islands on Ethernet or Sercos III with Modicon TM5 and Modicon TM7

#### Equipment

Modicon M262 logic/motion controllers are equipped with:

- an integrated RTC
- a Run/Stop switch
- a NC alarm relay contact 24 VDC/2 A

(1) Removable spring terminal blocks are supplied with the controllers.

Schneider

## Modicon M262

IIoT-ready logic/motion controller for performance machines

Modicon M262 logic/motion controllers

EtherNet/I	P and Modb	us/TCP de	vices							
Logic/motion controller	EtherNet/IP Max. number of devices	RPI (ms)	Modbus/TCP Max. number of devices	EtherNet/IP + Modbus/TCP Max. number of devices						
TM262L10	64		64	96						
TM262L20	64	20	64	128						
TM262M05	64	40	64	96						
TM262M15	64	40	64	96						
TM262M25	64	20	64	128						
TM262M35	64	20	64	128						

Sercos, synchronized axes, motion and one-cable devices								
Motion controller	No. of sync. axes	Sercos cycle time (ms)	Additional Sercos slave devices	Total Sercos slave devices	Additional EtherNet/IP slave devices over Sercos	RPI (ms)		
	4		2		6	10		
TM262M05	4		6		6	10		
	4	4	8	12	6	10		
	4		4		6	10		
TM262M15	4		12		6	10		
	4	4	12	16	6	10		
	4	1	8	12	6	6		
TM262M25	8		8		6	6		
	8	4	16	24	6	6		
	8	1	8	16	6	6		
TM262M35	16		8	24	6	6		
	24	4	16	40	6	6		



Consult catalog ref. DIA3ED2170401EN



EcoStruxure Machine Expert software



#### Performance

- > Modicon M262 logic/motion controllers embed a dual-core processor:
  - Core 1 is dedicated to manage program tasks and offers maximum resources for real-time execution of the application code.
  - Core 2 is dedicated to execute communication tasks, which then have no further impact on the application execution performance.
- > They have a minimum cycle time of 500 µs, a 256 MB RAM memory that can store data and applications (32 MB for applications) and a 1 GB Flash memory for application and data backup. A SD card (up to 32 GB) can also be used in addition to embedded memories
- Performance of Modicon M262 controllers: 3 to 5 ns/instruction

#### **Certifications and standards**

- Modicon M262 controllers meet the requirements of the following certifications: CE, cULus HazLoc, RCM, EAC, Achilles L2, EU RO Mutual (Marine certification) (1), UKCA(1)
- Modicon M262 controllers conform to the following standards:
  - UL 61010-1, -2-201
  - CSA C22.2 No. 61010-1, CSA C22.2 No. 61010-2-201, CSA C22.2 No. 213
  - ANSI/ISA 12-12-01
- EN 61131-2

#### Environmental characteristics

- Ambient operating temperature:
  - Horizontal mounting: 20...60 °C (-4...140 °F) Vertical mounting: - 20...50 °C (-4...122 °F)

  - Flat mounting: 20...45 °C (-4...113 °F) Storage temperature: - 40...85 °C (- 40...185 °F)
- Relative humidity: 5...95% (non-condensing)
- Operating altitude: 0...2000 m (0...6,562 ft)
- Storage altitude: 0...3000 m (0...9,842 ft)

#### **Power supply characteristics**

Modicon M262 controllers are powered with a non-isolated 24 V DC power supply and have built-in overload protection.

- Voltage limit: 20.4.... 28.8 V c
- Immunity to micro-cuts (class PS-2): < 10 µs
- Max. consumption of controller during operation is 82 W

#### Programming

- EcoStruxure Machine Expert is the machine builder's solution software for developing, > configuring and commissioning machine controllers such as Modicon M262 and the entire machine in a single software environment, including logic control, motion control, remote I/O systems, safety control, motor control, HMI design and related network automation functions
- > This software environment covers the entire engineering life-cycle with:
  - Collaborative team work and version management
  - IIoT and standard libraries integration
  - Automatic testing (ETEST) and simulation
  - Code quality control (Machine Code Analysis)
  - Deployment and commissioning
  - Diagnostics and remote services
- > In addition, EcoStruxure Machine Expert interacts with various engineering tools via open interfaces
  - IEC 61131-3 programming languages: Instruction List (IL), Ladder Diagram (LD), Function Block Diagram (FBD), Sequential Function Chart/Grafcet (SFC), Structured Text (ST) and CFC (Continuous Function Chart)
  - Integrated fieldbus configurators
  - Expert diagnostic and debugging functions
  - Motion design, according to PLCopen Motion Control, as well as multiple capabilities for commissioning, maintenance and visualization

(1) Pending.

Schneider

## Modicon M262

IIoT-ready logic/motion controller for performance machines

Modicon M262 logic/motion controllers


#### Housing

- With compact dimensions, Modicon M262 logic/motion controllers optimize the size of wall-mounted and floor-standing control system enclosures. Format (w x d x h): 125 x 90 x 100 mm (4.92 x 3.54 x 3.93 in.)
- Modicon M262 logic/motion controllers can be mounted on DIN rail ('Lr) or panel (1).
- > A QR code, printed on the front face of controllers and Smart communication modules, gives a link to the product's SE maintenance page and and its unique serial number (S/N).
- > For easier identification in the field, the product's commercial reference is printed on the front of the controller.
- A slot for an industrial memory card is available on the controller's front face: SD card up to 2 GB or SDHC card up to 32 GB. TMASD industrial SD memory cards are available for backing up and transferring applications, data logging and firmware updates.

#### Connecting a Modicon M262 controller to devices

- Connecting a PC to the USB Mini-B isolated port for programming (with Machine Expert, FTP, HTTP and Modbus protocols)
- Connecting of up to three Smart communication modules via the Smart communication bus, assembled by simple interlocking on the left-hand side of the controller. The Smart communication bus embeds the power supply for the Smart communication modules. Two types of Smart communication module are available for CANopen and Ethernet connections.



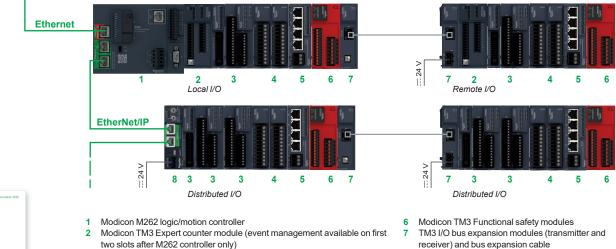


- 1 TMSCO1 CANopen Smart communication module (Always the last module on the left).
- 2 TMSES4 Ethernet Smart communication module
- 3 Maximum installation with TM262L10MESE8T, TM262L20MESE8T logic controllers, TM262M15MESS8T, TM262M25MESS8T, TM262M35MESS8T motion controllers: up to three Smart communication modules,
  - connect one TMSCO1 with two TMSES4 Smart communication module
  - connect three TMSES4 Smart communication modules
- Maximum installation with TM262M05MESS8T motion controller up to two Smart communication modules,
   connect one TMSCO1 with one TMSES4 Smart communication module
  - connect two TMSES4 Smart communication modules

#### Connecting a Modicon M262 controller to Modicon TM3 I/O system

A TM3 I/O bus port located on the right-hand side of Modicon M262 controller allows connection of any of Modicon TM3 expansion modules for local or remote I/O configurations. Modicon TM3 can be also used in distributed architecture.

- Local I/O: 7x TM3 expansion modules (max. configuration)
- Remote I/O: + 7x TM3 remote modules (equals 14x TM3 modules: 7x local + 7x remote)
- Distributed I/O: up to 64x TM3 I/O bus coupler (EtherNet/IP) and/or up to 32 x TM3 I/O bus coupler (Modbus/ TCP) (2), allowing up to 14x TM3 I/O modules by bus coupler



8 Modicon TM3BCEIP bus coupler module (several bus coupler are allowed)

- 3 Modicon TM3 Digital I/O modules
  4 Modicon TM3 Analog I/O modules
  - 5 Modicon TM3 Expert module for controlling TeSys motor starters
  - (1) For vertical or flat mounting, Consult our Customer Care Center.

(2) With TM262L10MESE8T and TM262M15MESS8T: 64x TM3 I/O bus coupler (EtherNet/IP) and up to 16x TM3 I/O bus coupler (Modbus/TCP). With TM262L20MESE8, TM262M25MESS8T and TM262M35MESS8T: 64x TM3 I/O bus coupler (EtherNet/IP) and up to 32x TM3 I/O bus coupler (Modbus/TCP).



Consult catalog ref. <u>DIA3ED2140109EN</u>

12



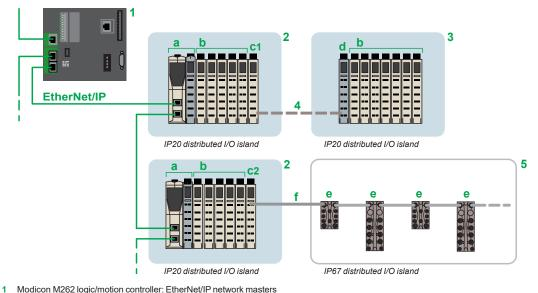
## Modicon M262

IIoT-ready logic/motion controller for performance machines

Modicon M262 logic/motion controllers

#### Connecting a Modicon M262 controller to Modicon TM5 and Modicon TM7 I/O systems

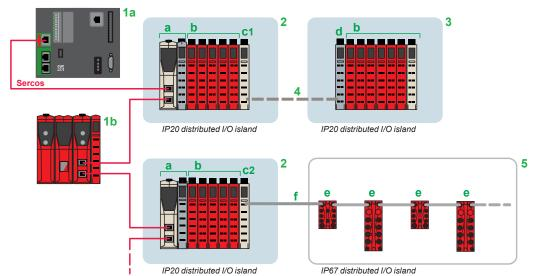
- On the embedded Ethernet ports of the Modicon M262 logic/motion controller, to extend its capacity with distributed I/O systems that provide flexibility and scalability for machines:
  - With Modicon TM5, IP20 Performance range of I/O designed for complex machines
  - With Modicon TM7, IP67 Performance range of I/O designed to work in harsh environments



- Modicon M262 logic/motion controller: EtherNet/IP network masters
- 2 Modicon TM5 EtherNet/IP interface module (a) + TM5 modules (b) + TM5SBET1 (c1)/ Modicon TM5 (c2) transmitter modules
- 3 Modicon TM5 receiver module (d) + TM5 I/O modules (b)
- Modicon TM5 expansion bus: TCSXCNNXNX100 remote I/O connection cable 4
- 5 Modicon TM7 blocks (digital or analog I/O) (e) + TM7TCSXCNeeeE bus expansion cable (f)

#### Connecting a Modicon M262 motion controller to Modicon TM5 and Modicon TM7 safety I/O systems

On the embedded Sercos port of Modicon M262 motion controller: Embedded safety with Modicon TM5CSLC safety logic controller, Modicon TM5 safety I/O and Modicon TM7 safety I/O.







- a Modicon M262 motion controller: Sercos bus master 1
- b Modicon TM5CSLC safety logic controller: Sercos bus slave 2
- Modicon TM5 interface module (a) + TM5 safety I/O modules (b) + TM5SBET1 (c1)/TM5SBET7 (c2) transmitter modules Modicon TM5 receiver module (d) + Modicon TM5 safety I/O modules (b)
- 3
- Modicon TM5 expansion bus: TCSXCNNXNX100 remote I/O connection cable 4
- Modicon TM7 safety I/O blocks (e) + TM7TCSXCNeeeE bus expansion cable (f) 5

## Modicon M262

IIoT-ready logic/motion controller for performance machines

#### Embedded communication

#### **Embedded communication**



Serial line (RS232/RS485) TM3 communication bus I/O

### Ethernet 1

Ethernet 2

Smart communication bus Modicon M262 logic controller



Serial line (RS232/RS485) TM3 communication bus I/O

Ethernet 1 (Sercos III) Encoder Ethernet 2

> Modicon M262 logic/motion controllers embed:

- Two Ethernet-based networks:
  - Ethernet 1 with one RJ45 connector: 100 Mbit/s with EtherNet/IP, Modbus/ TCP; plus Sercos III on motion controllers
  - Ethernet 2 with 2x RJ45 connectors: 1 Gbit/s with EtherNet/IP, Modbus/TCP allowing RSTP (1) ring topology
- One isolated serial port with one RJ45, 0.3 to 115 kBauds, RS232 or RS485, with Modbus, ASCII and Machine Expert protocols
- One Smart communication bus, for Modicon TMS Smart communication modules (Ethernet and CANopen)
- One TM3 communication bus
- Eight digital I/O (Input/Output)
- > Modicon M262 motion controllers embed one encoder connector for SSI incremental or absolute encoders. VW3M4701 cable can be used (to be ordered separately, see page 21).
- > Modicon M262 controllers are designed in accordance with the standard IEC 62443. Modicon M262 controllers are compliant with a part of the 2019 standard.

Modicon M262 motion controller

#### Available Ethernet services on Modicon M262 logic/motion controllers

Communication type	Protocol	Service (1)	TM262 L10MESE8T	TM262 L20MESE8T	TM262 M05MESS8T	TM262 M15MESS8T	TM262 M25MESS8T	TM262 M35MESS8T
IP	TCP/UDP	MQTT Client (Sign, Encrypt)			-			
		OPC UA Client (Sign, Encrypt)	-		-	-		
		OPC UA Server (Sign, Encrypt)						
		HTTPs Method (API)			-			
		TLS 1.2 and 1.3 (Encryption)						
		DHCP Client						
		DHCP Server						
		DNS Client						
		POP3s Client (Receive email)						
		RSTP – Ring Topology						
		SMTPs Client (Send email)						
		SNMP Agent				Ø		
		SNMP Manager						
		SNTP						
		NTP (Client / Server)						
		SQL Remote access			$\square$		$\square$	
		WebServer including Machine Assistant (Commissioning and Maintenance)						
		WebVisu (Customizable pages)						
	EtherNet/IP	Adapter						
		Scanner	$\square$			$\square$		
	Modbus TCP	Client						
		IO Scanner						
		Server						
		NVL						
	Machine Expert protocol	Symbol configuration						
	FTP	FTP Client						
		FTPs Server						
	Sercos	Sercos III Master	-	-				
Serial	CANopen	Master						
Serial	Modbus SL	Client						
RS485 or RS232	(ASCII or RTU)	IO Scanner						
10202		Server						
		Modem Management						
	ASCII	ASCII Manager						
		Modem Management						
	Machine Expert	Symbol configuration				V		
	protocol	Modem Management						

(1) MQTT: Message Queuing Telemetry Transport. OPC UA: Open Platform Communications Unified Architecture. HTTP: Hypertext Transfer Protocol. TLS: Transport Layer Security. DHCP: Dynamic Host Configuration Protocol. RSTP: Rapid Spanning Tree Protocol. DHCP: Dynamic Host Configuration Protocol. DNS: Domain Name System; POP: Post Office Protocol. SMTP: Simple Mail Transfer Protocol. SNMP: Simple Network Management Protocol. SNTP: Simple Network Time Protocol. NTP: Network Time Protocol. SQL: Structured Query Language. NVL Network Variable List. FTP : File Transfer Protocol

Note: All protocols and services may not be available at the same time, Please check with the User Guide or consult Schneider Electric support. For Ethernet cables and accessories, Consult catalog ref. DIA3ED2160105EN.

#### Schneider

## Modicon M262


IIoT-ready logic/motion controller for performance machines

Additional communication

#### Additional communication


Modicon M262 controllers benefit from optional connections with the use of Smart communication modules:

- One CANopen master connection
- Up to three additional Ethernet networks (1)



Modicon M262 logic controller with 3 Smart communication modules: TMSES4 and TMSCO1 (TMSCO1: always the last module on the left): Maximum configuration with CANopen

- Modicon TMSCO1 Smart communication module adds a Sub-D9 port for CANopen master communication.
  - The link can be configured between 20 kbps and 1 Mbit/s and supports up to 63 slaves.
  - Architectures based on CANopen are used to distribute I/O modules as close to the sensors and actuators as possible, thus reducing wiring costs and times and to communicate with different devices such as variable speed drives, servo drives, etc.
  - The CANopen configurator is integrated in the EcoStruxure Machine Expert software and can also be used to import standard description files in EDS format.
  - For CANopen connection cables and accessories, Consult catalog ref. DIA3ED2160104EN.



Modicon M262 logic controller with 3x TMSES4 Smart communication modules (maximum configuration)

- Modicon TMSES4 Smart communication module allows up to 3 additional Ethernet networks (1):
  - 4x RJ45 switched ports as hub
  - IIoT-ready
  - Network isolation
  - Ethernet Gigabyte exchange

#### **Certifications and Standards**

- > Modicon TMS Smart communication modules meet the requirements of the following certifications:
  - CE
  - cULus HazLoc
  - RCM
  - EAC
  - EU RO Mutual (Marine certification) (3)
  - UKCA (3)
- > Modicon TMS Smart communication modules conform to the following standards:
  - UL 61010-1, UL 61010-2-201
  - $\mathsf{CSA}\,\mathsf{C22.2}\,\mathsf{No.}\,61010\text{-}1,\,\mathsf{CSA}\,\mathsf{C22.2}\,\mathsf{No.}\,61010\text{-}2\text{-}201,\,\mathsf{CSA}\,\mathsf{C22.2}\,\mathsf{No.}\,213$
  - ANSI/ISA 12-12-01
  - EN 61131-2

(1) EcoStruxure Machine Advisor is a digital cloud-based services platform enabling machine builders to provide new services to machine operators for each installed machine in any production site worldwide. More information on our <u>website</u>.

(2) Maximum number of TMSES4 limited to 1 with TM262M05MESS8T motion controller.
 (3) Pending.



## Modicon M262

IIoT-ready logic/motion controller for performance machines

	achine application devel	·
Positioning	S	> Based on PLC Open standard
Velocity control	(Cr)	> Move axis with velocity control instead of position control
Torque control	MO	> Move axis with torque control instead of position control ( <i>Expected within 2021</i> )
Cam motion	φ	<ul> <li>Graphical cam diagram editor and direct access to cam segment data through data structures</li> <li>An axis in cam mode is synchronized to a position source (as a function of master's position), like axis or encoders</li> <li>Cam segment types: <ul> <li>Straight</li> <li>Simple sinus</li> <li>Standard 5th degree polynomial</li> <li>User defined cam profile</li> </ul> </li> <li>Different master and slave start modes</li> <li>Active cam can be changed on the fly</li> </ul>
PLCopen MC	PLCopen	<ul> <li>&gt; Function blocks conforming to PLCopen MC are available:</li> <li>&gt; Multi-axis <ul> <li>MC_CamIn</li> <li>MC_GearIn</li> <li>MC_PhasingAbsolute</li> <li>MC_Superimposed</li> </ul> </li> <li>&gt; Single axis <ul> <li>MC_Power</li> <li>MC_Power</li> <li>MC_Reset</li> <li>MC_Home</li> <li>MC_SetPosition</li> <li>MC_MoveAbsolute</li> <li>MC_MoveAbsolute</li> <li>MC_MoveRelative</li> <li>MC_MoveVelocity</li> <li>MC_Stop</li> <li>MC_Halt</li> <li>MC_TouchProbe</li> </ul> </li> </ul>
G-code		<ul> <li>G-code for CNC application</li> <li>3D / G-code editor according to DIN 66025 for motion design with parallel textual and graphical display and DXF import</li> <li>CNC library with all function blocks for trajectory manipulation</li> <li>interpolation functions from linear to spline</li> <li>Path processing, incl. tool radius compensation, loop suppression, and angle rounding</li> <li>Different speed profiles: Trapezoidal, sigmoidal, quadratic (jerk-limited, S profile)</li> <li>Definition of necessary path velocity (feed) and limits for acceleration and deceleration</li> <li>Online visualization for operating CNC machine tools</li> </ul>
Robotics		<ul> <li>Static point to point movement</li> <li>Supported kinematics: <ul> <li>Portal/Cartesian robots</li> <li>2-axis delta robots</li> <li>3-axis delta robots</li> <li>Articulated robots</li> <li>Scara robots</li> <li>Custom transformation for non-standard robots</li> <li>Additional axis possible (e.g. rotary axis)</li> <li>Additional wrist transformation possible</li> </ul> </li> <li>Different interpolations: linear, circular, spline. Blending of segments possible</li> </ul>

## Modicon M262

IIoT-ready logic/motion controller for performance machines

Scalable safety

#### Scalable safety

Safe and reliable machines: Whether it's a simple, complex, or specialized machine, Schneider Electric offers comprehensive, scalable solutions in a one-stop-shop.

#### With Modicon TM5CSLC safety logic controller

> Modicon M262 motion controllers embed the Sercos protocol on their Ethernet 1 port, so that they can manage Modicon TM5CSLC safety logic controllers, set as slaves on Sercos, Modicon TM5 safety I/O modules and Modicon TM7 safety I/O blocks.



Modicon M262 motion controller

Modicon TM5CSLC safety logic controller

- Modicon TM5 Sercos interface module, safety I/O modules
- Modicon TM7 safety I/O blocks

#### With Modicon MCM modular safety controllers

> Modicon MCM modular safety controllers on EtherNet/IP network (or Modbus RTU, Modbus/TCP, EtherCat, CANopen and ProfibusDP fieldbus);



Modicon M262 motion controller

Modicon MCM modular safety controllers (controller, IO module, communication module

#### With Modicon TM3 functional safety modules

> Modicon M262 logic /motion controllers embed a TM3 I/O bus for managing Modicon TM3 functional safety modules, locally, in remote or distributed.








Modicon M262 logic / motion controller

Modicon TM3 functional safety modules





Consult catalog ref. DIA3ED2140109EN



Consult catalog ref. DIA3ED2140901EN

Selection guide

## Modicon M262

IIoT-ready logic/motion controller for performance machines

Modicon M262 controllers

Applications		Logic control Motion with independant axis in Ether	Net/IP	Motion control Motion with synchronized axes and	embedded safety					
Embedded I/O		4 fast digital inputs	4 fast digital inputs	4 fast digital inputs	4 fast digital inputs	4 fast digital inputs	4 fast digital inputs			
		4 fast digital outputs	4 fast digital outputs	4 fast digital outputs	4 fast digital outputs	4 fast digital outputs	4 fast digital outputs			
Encoder input		-	-	Incremental/SSI, 5 VDC/24 VDC	Incremental/SSI, 5 VDC/24 VDC	Incremental/SSI, 5 VDC/24 VDC	Incremental/SSI, 5 VDC/24 VDC			
synchronized axes	;	-	-	4 (1 ms)	4 (1 ms)	8 (2 ms)	24 (4 ms)			
Performance		5 ns/inst	3 ns/inst	5 ns/inst	5 ns/inst	3 ns/inst	3 ns/inst			
ertifications		CE, cULus HazLoc, RCM, EAC, UKCA	A (1), Achilles L2, EU RO Mutual (Marine certification) (1)							
Standards         UL 61010-1, UL 61010-2-201           CSA C22.2 No. 61010-1, CSA C22.2 No. 61010-2-201, CSA C22.2 No. 213           ANSI/ISA 12-12-01, EN 61131-2										
Ambient air temper	rature for operation	<ul> <li>Horizontal mounting: - 20 °C60 °C (-4140 °F)</li> <li>Vertical mounting: - 20 °C50 °C (-4122 °F)</li> <li>Flat mounting: - 20 °C45 °C (-4113 °F)</li> </ul>								
Embedded Et communication	hernet		) Mbit/s with EtherNet/IP and Modbus/TCP Gbit/s with EtherNet/IP Modbus/TCP and Service Ethernet RSTP		<ul> <li>Ethernet 1 with one RJ45 port : 100 Mbit/s with EtherNet/IP, Modbus/TCP and Sercos III</li> <li>Ethernet 2 with two RJ45 ports: 1 G bit/s with EtherNet/IP, Modbus/TCP and Service Ethernet RSTP (Rapid Spanning Tree Protocol)</li> </ul>					
Services		Scanner manager on EtherNet/IP and Modbus/TCP, EtherNet/IP Adapter, DHCP Client/Server, Data exchange – IEC VAR ACCESS, Modbus/TCP Client/Server, Modbus/TCP Client/Server, Data exchange – IEC VAR ACCESS, Modbus/TCP Client/Server, Data exchange – IEC VAR ACCESS, Modbus/TCP Client/Server, Data exchange – IEC VAR ACCESS, Modbus/TCP Client/Server, Deta exchange – IEC VAR ACCESS, Modbus/TCP Client/Server, Web server, State exchange – IEC VAR ACCESS, Modbus/TCP Client/Server, Deta exchange – IEC VAR ACCESS, Modbus/TCP Client/Server, Web server, State exchange – IEC VAR ACCESS, Modbus/TCP Client/Server, Deta exchange – IEC VAR ACCESS, Modbus/TCP Client/Server, Deta exchange – IEC VAR ACCESS, Modbus/TCP Client/Server, State exchange – IEC VAR ACCESS, Modbus/TCP Client/Server, Deta exchange – IEC VAR ACCESS, Modbus/TCP Client/Server, Deta exchange – IEC VAR ACCESS, Modbus/TCP Client/Server, State exchange – IEC VAR ACCESS, Modbus/TCP Client/Server, Deta exchange – IEC VAR ACCESS, Modbus/TCP Client/Server, Server, Modbus/TCP Client/Server, Server, Modbus/TCP Client/Server, Server, Modbus/TCP Client/Server, Deta exchange – IEC VAR ACCESS, Modbus/TCP Client/Server, Server, Modbus/TCP Client/Server, Server, Modbus/TCP Client/Server, Server, Modbus/TCP Client/Server, Deta exchange – IEC VAR ACCESS, Modbus/TCP Client/Server, Web server, OPC UA Server, DNS Client, MQTT (except TM262M05MESS8T), SNTP, NTP Client/Server, SNTP, NTP Client/Server, Server, OPC UA Client (On TM262M25MESS8T and TM262M35MESS8T), SNTP, NTP Client/Server, Server, OPC UA Client (On TM262M25MESS8T and TM262M35MESS8T) (SNTP, NTP Client/Server, Server, Server,								
US	SB	1x USB Mini-B isolated (programming	g, virtual port, FTP, HTTP, Modbus)							
Me	emory card	Secure Digital card (SD up to 2 GB or	SDHC up to 32 GB)							
Se	rial line	One isolated serial link (RJ45): RS232 or RS485 (configurable), with RTU, Modbus SL, ASCII and Machine Expert protocols								
Additional Ethernet communication Up to 3 additional Ethernet networks (EtherNet/IP Adapter and Modbus/TCP Server) with TMSES4 Smart communication module:			Up to 3 additional Ethernet networks (EtherNet/IP Adapter and Modbus/TCP Server) with TMSES4 Smart communication module (up to 1 on TM262M05MESS - 4 switched RJ45 ports as hub - IIoT-ready ( <i>except TM262M05MESS8T</i> ) - Network isolation with management from M262 - Ethernet Gigabyte exchange							
CA	Nopen	One Sub-D9 port for CANopen master	r communication with TMSCO1 Smart communication module							
Compatible I/O Fo systems	r local and remote I/O	<ul> <li>Modicon TM3:</li> <li>Expert modules (upcounting, do</li> <li>Analog modules</li> <li>Digital modules</li> <li>Embedded safety with TM3 function</li> </ul>	wncounting, allow event (TM3XFHSC) on 2 first slots) ctional safety modules							
Fo	r distributed I/O on Ethernet network		r (Consult catalog ref. <u>DIA3ED2140109EN)</u> erface module (Consult catalog ref. <u>DIA3ED2131204EN</u> )							
on Sercos bus		<ul> <li>Modicon TM5 Sercos bus interface module, Embedded safety with TM5CSLC safety logic controllers, Modicon TM5 safety I/O modules (Consult catalog DIA3ED2131204EN)</li> <li>Modicon TM7 safety I/O blocks (Consult catalog ref. DIA3ED2140405EN)</li> </ul>								
	on CANopen bus	> Modicon TM5 CANopen bus interfa	er (Consult catalog ref. <u>DIA3ED2140109EN</u> ) ace module (Consult catalog ref. <u>DIA3ED2131204EN</u> ) olock (Consult catalog ref. <u>DIA3ED2140405EN</u> )							
	on Modbus Serial Line	> Modicon TM3 Modbus Serial Line I	Bus coupler (Consult catalog ref. <u>DIA3ED2140109EN</u> )							
Configuration soft	ware	EcoStruxure Machine Expert software	e (Consult catalog ref. <u>DIA3ED2180701EN</u> )							
Type of controller		TM262L10MESE8T	TM262L20MESE8T	TM262M05MESS8T	TM262M15MESS8T	TM262M25MESS8T	TM262M35MESS8T			
.,,,,,,,,,,,,,,,,,,,,,,,,,,,,,,,,,,,,,,										

Schneider Gelectric





## Description

## Modicon M262

IIoT-ready logic/motion controller for performance machines

Modicon M262 controllers, Modicon TMS Smart communication modules

#### Description

#### Modicon M262 controllers (1)

- 1 SD card slot marked CN4 (behind a protective cover)
- 2 USB Mini-B programming port marked CN5 (behind a protective cover)
- 3 Clip-on lock for 35 mm (1.38 in.) DIN rail
- 4 RJ45 port marked CN6 for Serial line
- 5 Removable spring terminal connector marked CN8 for inputs/outputs (1)
- 6 On right side of the controller: TM3 I/O bus connector
- 7 I/O status LEDs
- 8 On TM262Meee : type Sub-D15 connector marked CN9 for encoder
- **9** Removable spring terminal connector marked CN7 (provided with the controller) for 24 VDC power supply input/alarm relay (1)
- 10 QR code: link to SE product maintenance page and unique serial number (S/N)
- 11 Run/Stop switch (with relief protecting unsolicited switching)
- **12** Modicon M262 MAC address written on front face
- 13 2x Ethernet switched ports (type RJ45) marked Eth2 (CN2 and CN3)
- 14 On TM262Leee logic controllers: 1 Ethernet port (type RJ45) marked Eth1 (CN1) On TM262Meee motion controllers: 1 Ethernet/Sercos port (type RJ45) marked Eth1 (CN1)
- 15 Status LEDs
- 16 On left side of controller: Smart communication bus connector

#### Modicon TMS Smart communication modules


- 1 Clip-on lock for 35 mm (1.38 in.) DIN rail
- 2 On TMSES4: 4x Ethernet switched ports, type RJ45 (10 BASE-T 100-1000 BASE-TX)
  - On Modicon TMSCO1: 1 CANopen port, type Sub-D9
- 3 Functional ground connector
- 4 QR code: link to SE product maintenance page and unique serial number (S/N)
- 5 Status LEDs
- 6 Smart communication bus connector:
  - on both sides of TMSES4 Ethernet Smart communication module
  - on right side of TMSCO1 CANopen Smart communication module only

(1) Modicon M262 controllers are supplied with removable spring terminal blocks for connecting the I/O and power supply.

Note: It is advisable to use the TM2XMTGB grounding plate, which simplifies connection of the analog sensor and actuator cable shielding. This shielding must be connected to the device's functional ground.



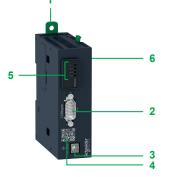
Modicon M262 logic controller



Modicon M262 motion controller



Modicon TMSES4 Ethernet Smart communication module



Modicon TMSCO1 CANopen Smart communication module

### References

## Modicon M262

IIoT-ready logic/motion controller for performance machines

Modicon M262 controllers, Modicon TMS Smart communication modules, Accessories, Related products

A Spectra

TM262LOOMESE8T



TM262M•5MESS8T



TMSES4





TMA262SET8G

TMAM3



TM2XMTGB



TMSCO







Catalog   June 2019	Catalog   June 2020
EcoStruxure™ Machine Expert	Modicon Power Supply
Software for developing, configuring, and commissioning the entire machine in a single software environment	Power supply for industrial use, rail mounting
Nonderstanderstrate	Life is On Schmidder
A3ED2180701EN	DIA3ED2170401EN

References								
Modicon M262 coi	ntrollers (	1) <b>24 V</b> pov	wer sup	ply				
1/0		Max. no. of synchronized	Embedded communication networks			Reference		
	ns/Boleean instructions	axes	Ethernet (2)	Sercos (2)	Serial link	-		
Logic controllers								
fast digital inputs and 4 fast digital	5	-	2	-	1	TM262L10MESE8T		
ouputs	3	-	2 (3)	-	1	TM262L20MESE8T		
Motion controllers								

Motion controllers							
4 fast digital inputs and 4 fast digital ouputs + 1 encoder input (incremental/SSI, 5 VDC/24 VDC)	5	4 axes	2	1	1	TM262M05MESS8T (4)	0.670 1.477
	5	4 axes	2	1	1	TM262M15MESS8T (4)	
	3	8 axes	2 (3)	1	1	TM262M25MESS8T	
	3	24 axes	2	1	1	TM262M35MESS8T	

(3)

Modicon TMS S	mart communication modules for Mod	dicon M262 control	lers
Designation	Description	Reference	Weight kg/lb
Ethernet Smart communication module	For adding an Ethernet network Equipped with 4x RJ45 switched ports: - IIoT-ready - Network isolation - Ethernet Gigabyte exchange	TMSES4	0.403 <i>0.888</i>
CANopen Smart communication	For adding a CANopen master network Equipped with a Sub-D9 connector	TMSCO1	0.150 <i>0.330</i>

module

Т

4

а

ο

```
Accessories for Modicon M262 controllers
```

Designation	Description		Reference	Weight kg/lb
Mounting kit	2 attachment parts to mount the TMS modules directly to a flat, ve	TMAM3	-	
Set of terminal blocks	Screw terminal blocks for conner power supply	TMA262SET8S	0.030 <i>0.066</i>	
Set of terminal blocks	Spring terminal blocks for conne power supply	cting I/O and	TMA262SET8G	
Secure Digital card	Application backup and program Capacity: 256 MB	transfer	TMASD1	0.004/ 0.009
Grounding plate	Support equipped with 10 male Faston connectors for connecting the cable shielding (via 6.35 mm (0.25 in.) connectors, not supplied) and the functional ground (FG)		TM2XMTGB	0.045/ 0.099
Programming cables	Modicon M262 controller (USB	3 m <i>(0.98 ft)</i>	TCSXCNAMUM3P (5)	0.065/ <i>0.143</i>
	Mini-B port)	1.8 m <i>(5.90 ft)</i>	BMXXCAUSBH018	
Cable for master encoder input	To link the Incremental or SSI serial absolute encoders (1 stripped end) to Modicon M262 motion controller (Sub-D9 connector marked CN9)	1 m <i>(3.28 ft)</i>	VW3M4701	_
Related product of	offers			
Designation			Consult catalog ref.	
Modicon TM3 I/O expa	ansion modules		DIA3ED2140109EN	
Modicon TM5, High-Pe	DIA3ED2131204EN			

Modicon TM5, High-Performance and Safe IP20 Modular I/O System	DIA3ED2131204EN
Modicon TM7, High-Performance and Safe IP67 Distributed I/O System	DIA3ED2140405EN
EcoStruxure Machine Expert programming software	DIA3ED2180701EN
Modicon Power supply for industrial use, rail mounting	DIA3ED2170401EN

(1) Modicon M262 controllers are supplied with removable spring terminal blocks for the I/O and power supply connections.

(2) Ethernet embeds EtherNet/IP and Modbus/TCP, only one Master allowed, in combination with Sercos, Eth. 1 allows EtherNet/IP, Modbus/TCP, and Sercos on same port and cable (one-cable).

(3) OPC UA Client service is available on this model with EcoStruxure Machine Expert.

(4) See Ethernet services on page 14.

(5) Unshielded, non-grounded cable. For use on temporary connections only. For permanent connections, use cable reference BMXXCAUSBH018.

Schneider Belectric

Weight kg/lb

0.665

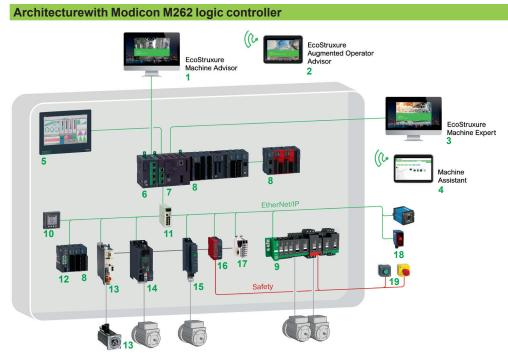
1.466

Presentation

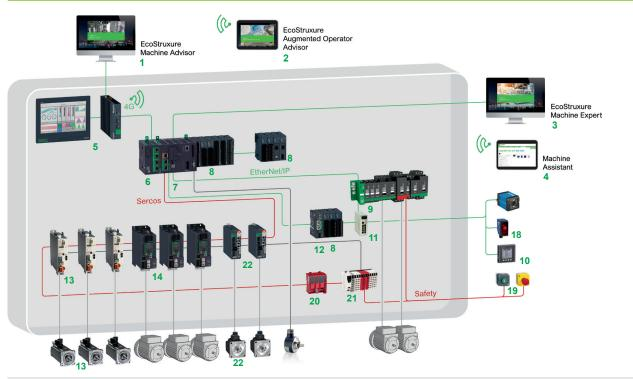
## Modicon M262

IIoT-ready logic/motion controller for performance machines

Architectures with Modicon M262 logic/motion controllers



Architecture with Modicon M262 motion controller



#### Solution breakdown

- EcoStruxure Machine Advisor Digital Services for machines 1
- Ecostruxure Augmented operator Advisor Augmented reality for 2 instant diagnosis and contactless maintenance
- EcoStruxure Machine Expert Software 3
- Machine Assistant Programmation guide (part of Ecostruxure 4 machine Expert software)
- 5 Harmony iPC Touchscreen display and IIoT Edge Box
- Modicon TMSES4 Smart communication module 6
- Modicon M262 logic /motion controller 7
- Modicon TM3 Expansion modules (digital, analog and Expert I/O) 8
- TeSys island Digital multifunctional load management solution 9
- 10 PowerLogic Power Meter

- 11 Modicon Switch Managed switch
- 12 Modicon TM3 Ethernet bus coupler
- 13 Lexium 32 Servo drives and BMH/BSH servo motors
- Altivar Machine ATV340 Variable speed drive
   Altivar Machine ATV320 Variable speed drive
- 16 Modicon MCM Modular safety controller
- 17 Modicon TM5 Ethernet interface module
- 18 <u>Telemecanique</u> Photoelectric Sensors
- 19 Harmony<sup>®</sup> XB5 Plastic pushbutton and Emergency stop
- 20 Modicon TM5 Safety logic controller
- 21 Modicon TM5 Sercos interface module and I/O modules (digital, analog and safety I/O)
- 22 Lexium 28 Servo drives and BCH2 servo motors

## Presentation

## Modicon M262

IIoT-ready logic/motion controller for performance machines

Regulated power supply for industrial use, rail mounting



Modicon ABLM Modular power supply



Modicon ABLS Optimized power supply



Modicon ABL8RP/WP Universal power supply



Consult catalog Ref. <u>DIA3ED2170401EN</u>

#### Regulated power supply for industrial use, rail mounting

The Modicon switch mode power supply offer is designed to provide the DC voltage necessary for the automation system equipment control circuits. Those regulated switch mode power supplies, available in 3 types: **ABLM Modular**, **ABLS Optimized**, and **ABL8RP/WP Universal**.

- They are fully electronic with a regulated output voltage. The use of electronics makes it possible to significantly improve the performance of these power supplies, which offer:
  - Compact dimensions
    - Integrated overload, short-circuit, overvoltage, and undervoltage protection
  - Wide input voltage range
  - High degree of output voltage stability
  - Efficiency
  - Diagnostics via LEDs on the front panel
    - Remote diagnostics via relay contact with ABL8RP/WP Universal
- > They deliver a stabilized DC output voltage that is precise to less than 3%, whatever the load from an AC line supply, within the following ranges:
  - 100 to 240 Vac for phase-to-neutral (N-L1) or phase-to-phase (L1-L2) connections for the ABLM Modular, ABLS Optimized and ABL8RPM universal types
  - 100 to 500 Vac for phase-to-neutral (N-L1) or phase-to-phase (L1-L2) connections for the ABL8RPS Universal types
  - 380 to 500 Vac for 3-phase connections (L1-L2-L3) for the ABL8WP Universal types
  - They comply with IEC standards and are certified to comply with the major certifications bureau standards (1).
  - Power supplies with 24 Vdc output and power output equal or lower than 90 W are also NEC Class 2 and Limited Power Source compliant (1)
  - The harmonic pollution is reduced to a minimum level across the entire Modicon power supply types, ensuring compliance with the requirements of standard IEC/ EN 61000-3-2
- > Modicon power supplies incorporate:
  - An output voltage adjustment potentiometer to help compensate for any line voltage drops in installations with long cable runs (1)
  - Direct mounting on 35 mm (1.37 in) omega rail

#### Modicon ABLM Modular power supply

- The ABLM Modular type meets the needs of simple automation systems with power ratings from 10 to 60 W and an output voltage of 5, 12 or 24 Vdc
  - The shape and compact nature of the housing mean that it can be mounted directly on a panel, in a modular distribution panel or on a omega rail in a cabinet
  - Modicon ABLM Modular power supply conform to the Overvoltage Category III and therefore can be directly connected to central distribution boards. In the event of an overload the power supply protection interrupts power; when the source of the overload has been corrected, the power supply reverts to its nominal state (automatic reset)

#### Modicon ABLS Optimized power supply

The ABLS Optimized type offers competitive functionality for applications supplied with 12, 24 or 48 Vdc and with power ratings from 50 W up to 480 W.

#### Modicon ABL8RP/WP Universal power supply

- The ABL8RP/WP Universal type covers power ratings from 72 to 960 W in 24 Vdc and adapts to the majority of power distribution networks used throughout the world. The same power supply can thus be connected phase-to-neutral (N-L1) or phase-to-phase (2 or 3 phases) for line supplies ranging from 100 Vac to 500 Vac nominal
- > The ABL8RP/WP Universal type offers:
  - Diagnostic functions (local or remote)
  - User choice of operating mode in the event of an overload (automatic or manual reset)
  - Functional modules to help continuity of service, for protection against microbreaks or prolonged outages, for paralleling and redundancy functions and for discriminating protection against application overloads
    - A power reserve (boost function) for absorbing the transient current peaks required by the application
- > With ABL8RP/WP Universal power supplies, it is possible to meet the need for auxiliary voltage (5 to 15 Vdc) using DC/DC converter modules

(1) Depending on model, Consult detail for each power supply in product data sheet.

Index

**Modicon** M262 IIoT-ready logic/motion controller for performance machines Product reference index

В	
BMXXCAUSBH018	21
Т	
TCSXCNAMUM3P	21
TM262L10MESE8T	21
TM262L20MESE8T	21
TM262M05MESS8T	21
TM262M15MESS8T	21
TM262M25MESS8T	21
TM262M35MESS8T	21
TM2XMTGB	21
TMA262SET8G	21
TMA262SET8S	21
TMAM3	21
TMASD1	21
TMSCO1	21
TMSES4	21
V	
VW3M4701	21

## Life Is On Schneider



Learn more about our products at <u>www.se.com</u>

The information provided in this documentation contains general descriptions and/or technical characteristics of the performance of the products contained herein. This documentation is not intended as a substitute for and is not to be used for determining suitability or reliability of these products for specific user applications. It is the duty of any such user or integrator to perform the appropriate and complete risk analysis, evaluation and testing of the products with respect to the relevant specific application or use thereof. Neither Schneider Electric nor any of its affiliates or subsidiaries shall be responsible or liable for misuse of the information contained herein.

Design: Schneider Electric Photos: Schneider Electric

Schneider Electric Industries SAS Head Office 35, rue Joseph Monier - CS 30323 F-92500 Rueil-Malmaison Cedex France

DIA3ED2180503EN May 2021 - V3.0